# WT6000 MFDC

# Latest Generation of Resistance Welding Inverters

The WT6000 Medium Frequency DC control powered by GEN6 technology offers flexible intuitive programming for customization of your welding process. Combined with the guidance of built in diagnostic tools, the WT6000 will support process control of your resistance welding application

- Up to 255 Weld Programs
- Multi-Language Programming
- Web Based Interface
- Free Format Programming for Various Applications
- Configurable I/O
- Network Ready (Weld Gateway / RAFT ™ Gateway)
- Various I/O Connectivity
   DIO, Device Net, Ethernet IP, ProfiNet, ProfiBus
- Weld Tool Efficiency Monitoring
- Weld Transformer Protection (Flux Control)
- Weld Transformer Diode Failure Detection
- Duty Cycle of Inverter Monitoring
- Laptop or DEP Interface for Programming and Data Acquisition
- Secondary Current & Voltage Monitoring
- Oscilloscope Quality Data Archiving
- 220v-480VAC 50/60hz Mains (600VAC optional)
- Programmable Output Frequency (400-2000 hertz)



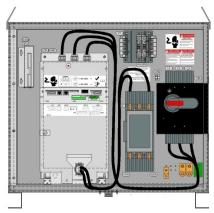
WT6000 MFDC powered by GEN6 inverter technology

Supported Languages: English, German, French, Spanish, Portuguese, Chinese, Korean, Polish





# WT6000 Single Pack Designs



#### WT60TN Top Mount MFDC

- 150 Amp, 3 Pole Circuit Breaker with Magnetic, Thermal, and External Shunt Trip
- Size 4 Isolation Contactor
- 250VA Control Transformer
- O CIOM for Shunt Trip, Isolation Contactor, Control Stop
- O GEN6 Inverter 600/500 Amp Water/Air Cooled @10% Duty Cycle
- O Integrated 6000 Processor Module
- O Dimensions (610H x 737W x 432D (mm)) (24"H x29"W x17"D)
- O Device-Net, EIP, ProfiBus or ProfiNet Connectivity
- O Tip Dress Control & Monitor RAFT Feature (Optional)


#### **WT60TN Top mount**

#### WT60MN MiniPak MFDC

- 100 Amp, 3 Pole Circuit Breaker with Magnetic, Thermal, and External Shunt Trip
- O Size 3 Isolation Contactor
- O 250VA Control Transformer
- GEN6 Inverter Rated 400 Amp Water/Air Cooled @10% Duty Cycle
- O Integrated 6000 Processor Module
- O Dimensions (300H x 670W x 505D (mm)) (12"H x 26.5"W x 20"D)
- O Device-Net, EIP, ProfiBus, or ProfiNet Connectivity
- O RAFT Feature (Optional)

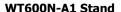
#### WT60MN MiniPak





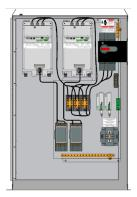
#### WT600N-A1 Stand MFDC

- 150 amp, 3-Pole Circuit Breaker with Magnetic, Thermal, and External Shunt Trip
- Size 4 Isolation Contactor
- O 250VA Control Transformer
- O CIOM for Shunt Trip, Isolation Contactor, Control Stop
- GEN6 Inverter 600/500 Amp Water/Air Cooled @10% Duty Cycle
- O Integrated 6000 Processor Module
- O Dimensions (950H x 510W x 410D (mm)) (37.4"H x 20"W x 16"D)
- Device-Net, EIP or Discrete I/O connectivity
- Tip Dress Control & Monitor RAFT Feature (Optional)





# WT6000 Multi-Pack Designs



#### WT600N-A2 Dual Pack MFDC

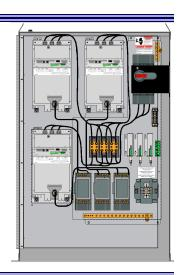
- O 250 amp, 3 Pole Circuit Breaker with Magnetic, Thermal, and External Shunt Trip
- O Two Size 4 Isolation Contactors
- O 500VA Control Transformer
- O CIOM for Shunt Trip, Isolation Contactor, Control Stop
- O Two GEN6 Inverters 600/500 Amp Water/Air Cooled @10% Duty Cycle
- O Two Integrated 6000 Processor Modules
- O Dimensions (1500H x 990W x 550D (mm)) (59"Hx39"Wx21.6"D)
- O Device-Net, EIP, ProfiBus or ProfiNet Connectivity


#### WT600N-A2 Dual Pack

#### WT600N-A3 Tri-Pack

#### WT600N-A3 Tri-Pack MFDC

- 400 amp, 3 Pole Circuit Breaker with Magnetic, Thermal, and External Shunt Trip
- O Three Size 4 Isolation Contactors
- O 600VA Control Transformer
- O CIOM for Shunt Trip, Isolation Contactor, Control Stop
- O Three GEN6 inverters 600/500 Amp Water/Air Cooled @10% Duty Cycle
- O Three Integrated 6000 Processor Modules
- O Dimensions (1500H x 990W x 550D (mm)) (59"H x 39"W x 21.6"D)
- O Device-Net, EIP, ProfiBus or ProfiNet Connectivity





WT600N-A13 Cascade

#### WT600N-A13 Three Cascade MFDC

150 Amp, 3 Pole Circuit Breaker with Magnetic, Thermal, and External Shunt Trip

Size 4 Isolation Contactor

250VA Control Transformer

CIOM for Shunt Trip, Isolation Contactor, Control Stop

GEN6 Inverter - 600/500 Amp - Water/Air Cooled @10% Duty Cycle

Integrated 6000 Processor Module

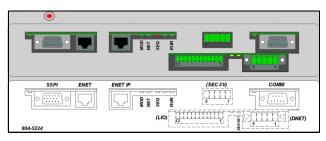
Solid state switching for 3 cascade loads

Dimensions (1500H x 510W x 410D (mm)) (59"H x 20"W x 16"D)

Device-Net, EIP, ProfiBus or ProfiNet Connectivity



### WT6000



WT6000 Processor

#### WT6000 Connectivity

- SSPI port
- O Two (2) 100BASE T Ethernet Ports
- Local I/O Port
- Device-Net, EIP, ProfiBus or ProfiNet Connectivity
- Secondary Current & Voltage Channels
- O Serial RS485 Port
- O Discrete I/O Options

P	ower Source								
Voltage:	3-Phase AC 220V - 480V (± 10%)								
Line Power Frequency:	50/60Hz (Automatic Selection)								
Alternate Configuration:	Optional: 575V (± 10%)								
Output Frequency:	1,000 Hz (Programmable Range = 400Hz - 2,000Hz)								
Output Current at 10% Duty Cycle:	600/500 Amps, Water/Air Cooled								
Device Type:	IGBT								
Power Consumption:	70VA (Idling Condition)								
	Processor								
Weld Processor:	WT6000 Integrated								
I/O Protocol:	Ethernet IP 10/100BASE T								
Optional I/O Protocol:	Device Net, DIO, PROFINET, PROFIBUS								
Onboard Inputs:	2 x 24VDC								
Onboard Outputs:	3 x 120VAC								
Number of weld schedules:	255								
Number of steppers:	32								
Processor Storage Type:	F-RAM (No Battery Required)								
Weld Processor Languages:	English, French, German, Spanish, Portuguese,								
	Chinese, Korean, Polish								

١	N	6	0	<u>0</u>	<u>0</u>	1	Ν	e	I	<u>d</u>	ir	1	g	ŀ	١	p	p	İ	C	<u>a</u>	t	İ	0	n	IS

Multi-Pack Configurations
Automated Cascade Configurations
DCIT Gun Station Controls
Seam Welding
Robotic Welding
Projection Welding
External Control Interfaces (ECI)

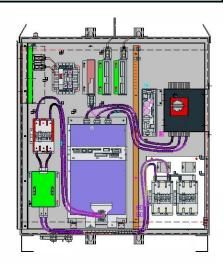
#### **Optional Devices**

Data Entry Panels (DEP100,300)

**Weld Interface Laptop Software** 

Weld / RAFT Gateway Network Software

Monitoring and Control Functions										
Firing Control:	Fixed Frequency, Pulse Width Modulation									
Firing modes:	Primary Constant Current									
	Secondary Constant Current									
	Voltage Control									
Primary Current Range:	20A to Rated Current Level									
Primary Current Accuracy:	± 1% Setting, ± .5% Repeatability									
DC Bus Voltage	± 1% Setting, ± .5% Repeatability									
Measurement Accuracy:										
Secondary Current Accuracy:	± 2% Setting, ± 1% Repeatability									
Secondary Voltage Accuracy:	± 3%									
Secondary Resistive Accuracy:	± 3%									
MFDC Transformer Flux Protection:	Included									
Digital Scope Function:	1 MHz Equivalent Uploads to PC									
Duty Cycle Protection:	Inverter and Weld Transformer Duty Cycle									
MFDC Weld Transformer Monitoring:	Diode Monitoring									



DCIT Gun Station Control with Ground Safety Monitoring & 10 - 30mA Personnel Protection System



24775 Crestview Court, Farmington Hills, MI USA 48335

Tel: +1 248.477.3900 FAX: +1 248.477.8897

Email: welding@weldtechcorp.com Web: www.weldtechcorp.com

